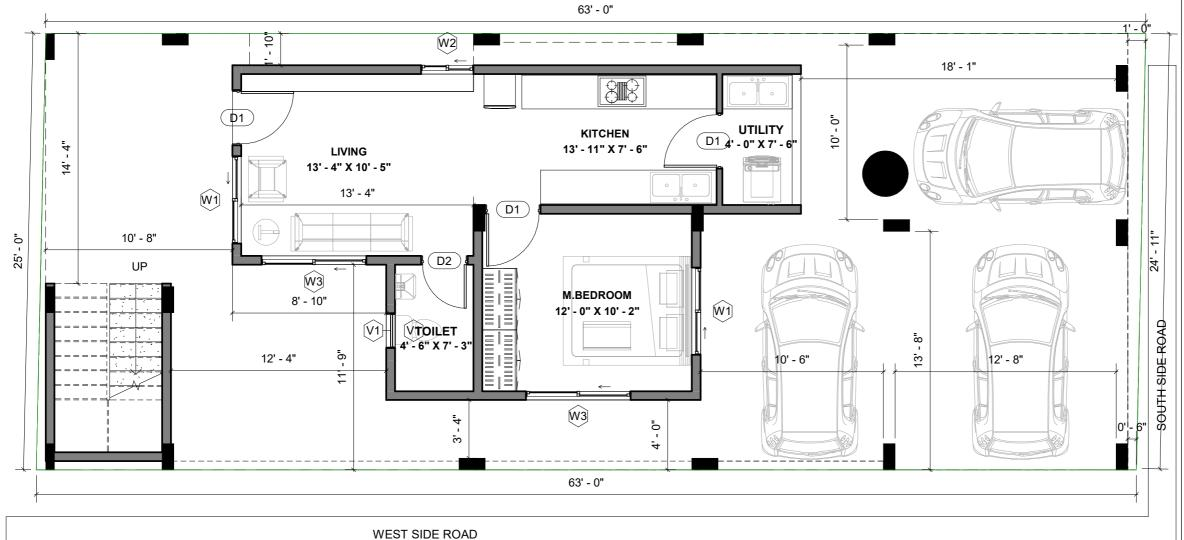
Туре			Sill	Head		
Mark	Width	Height	Height	Height	Area	Count
FW	0' - 10"	4' - 0"	3' - 0"	7' - 0"	3 SF	1
KW	3' - 0"	3' - 0"	4' - 0"	7' - 0"	36 SF	4
V1	2' - 0"	2' - 0"	5' - 0"	7' - 0"	40 SF	10
W1	5' - 0"	4' - 0"	3' - 0"	7' - 0"	160 SF	8
W2	3' - 0"	4' - 0"	3' - 0"	7' - 0"	120 SF	10
W3	6' - 0"	4' - 0"	3' - 0"	7' - 0"	72 SF	3

window statement

l	Door S	chedule	9
Mark	Width	Height	Count

D1	3' - 0"	7' - 0"	19
D2	2' - 6"	7' - 0"	12
DW		7' - 0"	1
PD	3' - 0"	7' - 0"	1
SFD	12' - 0"	7' - 0"	1
SLD	8' - 0"	7' - 0"	2



NOTES:

- Opening schedule may change according to the structural design.
- The layout of columns and beams may change according to the structural design.
- Number of steps may change according to the plinth and parking height desired.
- Thickness of walls is only proposed. It may have to change based on the structural design to avoid column/beam projections.
- The Contractor and the Consultant shall bear no responsibility whatsoever where any drawings provided by it/them in relation to the project / Said Works, does not comply with any applicable laws including the bye-laws of the building/society where such project is situated. Further, it is clarified that it shall be the responsibility of the Owner to ensure any and all compliance of the drawings provided by the Contractor/Consultant.

REV.

CONCEPT - R0

AREA STATEMENT

	BUILT UP	GROUND	494 SF
	AREA	FLOOR LEVEL	
	STAIRCAS	GROUND	73 SF
	E AREA	FLOOR LEVEL	
	PARKING	GROUND	922 SF
	AREA	FLOOR LEVEL	
	GROUND FL	OOR LEVEL	1490 SF

GROUND FLOOR LEVEL

Grand total

6074 SF

LEGENDS

ARCHITECT AR.ARUN K R

GROUND FLOOR LEVEL

1:60

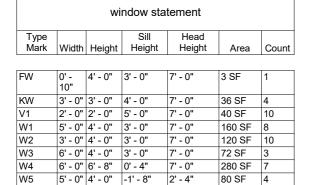


Hive Space, Ground Floor, Ramalayam rd, Laxmi Cyber city, Kondapur, Hyderabad, Telangana 500084 Project

PROPOSED RESIDENCE FOR **MR.JAYANTH**

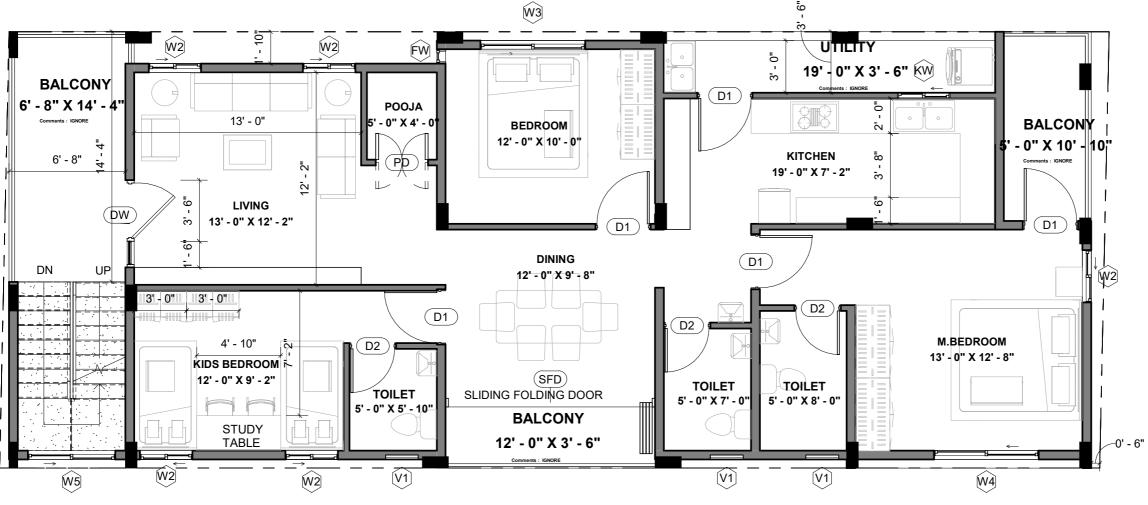
Drg. No.	Date	
A101	27/10/2022	
Drawing Title		
	1:60	
		A101 27/10/2022 Scale





Door Schedule						
Mark	Width	Height	Count			

D1	3' - 0"	7' - 0"	19
D2	2' - 6"	7' - 0"	12
DW		7' - 0"	1
PD	3' - 0"	7' - 0"	1
SFD	12' - 0"	7' - 0"	1
SLD	8' - 0"	7' - 0"	2



NOTES:

- Opening schedule may change according to the structural design.
 - The layout of columns and beams may change according to the structural design.
- Number of steps may change according to the plinth and parking height desired.
- Thickness of walls is only proposed. It may have to change based on the structural design to avoid column/beam projections.
- The Contractor and the Consultant shall bear no responsibility whatsoever where any drawings provided by it/them in relation to the project / Said Works, does not comply with any applicable laws including the bye-laws of the building/society where such project is situated. Further, it is clarified that it shall be the responsibility of the Owner to ensure any and all compliance of the drawings provided by the Contractor/Consultant.

REV.

CONCEPT - R0

AREA STATEMENT

	BUILT UP AREA 1	FIRST FLOOR LEVEL	1227 SF
	BALCONY 3	FIRST FLOOR LEVEL	42 SF
	BALCONY 1	FIRST FLOOR LEVEL	96 SF
	BALCONY 2	FIRST FLOOR LEVEL	54 SF
	UTILITY AREA	FIRST FLOOR LEVEL	66 SF
	FIRST FLOO	OR LEVEL	1487 SF

Grand total

6074 SF

LEGENDS

ARCHITECT AR.ARUN K R

Brick & Bolt

FIRST FLOOR LEVEL

Hive Space, Ground Floor, Ramalayam rd, Laxmi Cyber city,Kondapur, Hyderabad, Telangana 500084

1:60

Project

PROPOSED RESIDENCE FOR MR.JAYANTH

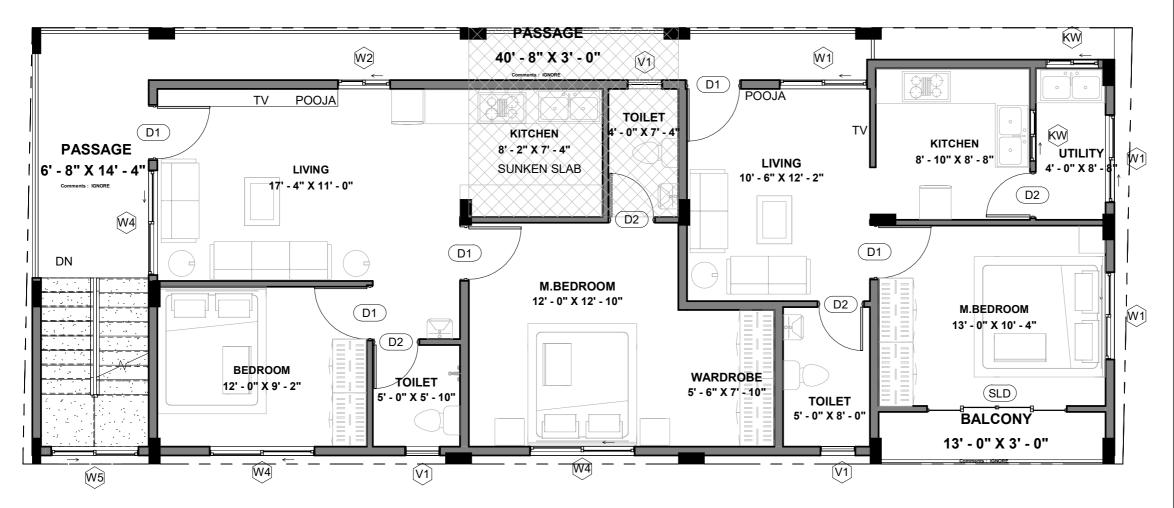
CRN	Drg. No.	Date	
129926	A102	27/10/2022	
Drawing Title	Scale		
FIRST FLOOR PLAN		1:60	



	window statement					
Type Mark	Width	Height	Sill Height	Head Height	Area	Count
FW	0' - 10"	4' - 0"	3' - 0"	7' - 0"	3 SF	1
KW	3' - 0"	3' - 0"	4' - 0"	7' - 0"	36 SF	4
V1	2' - 0"	2' - 0"	5' - 0"	7' - 0"	40 SF	10
W1	5' - 0"	4' - 0"	3' - 0"	7' - 0"	160 SF	8
W2	3' - 0"	4' - 0"	3' - 0"	7' - 0"	120 SF	10
W3	6' - 0"	4' - 0"	3' - 0"	7' - 0"	72 SF	3
W4	6' - 0"	6' - 8"	0' - 4"	7' - 0"	280 SF	7
W5	5' - 0"	4' - 0"	-1' - 8"	2' - 4"	80 SF	4

Door Schedule					
Mark	Width	Height	Count		

D1	3' - 0"	7' - 0"	19
D2	2' - 6"	7' - 0"	12
DW		7' - 0"	1
PD	3' - 0"	7' - 0"	1
SFD	12' - 0"	7' - 0"	1
SLD	8' - 0"	7' - 0"	2



NOTES:

- Opening schedule may change according to the structural design.
- The layout of columns and beams may change according to the structural design.
- Number of steps may change according to the plinth and parking height desired.
- Thickness of walls is only proposed. It may have to change based on the structural design to avoid column/beam projections.
- The Contractor and the Consultant shall bear no responsibility whatsoever where any drawings provided by it/them in relation to the project / Said Works, does not comply with any applicable laws including the bye-laws of the building/society where such project is situated. Further, it is clarified that it shall be the responsibility of the Owner to ensure any and all compliance of the drawings provided by the Contractor/Consultant.

REV.

CONCEPT - RO

AREA STATEMENT BUILT UP SECOND 1241 SF AREA FLOOR LEVEL BALCONY SECOND 39 SF 2 FLOOR LEVEL PASSAGE SECOND 220 SF

AREA FLOOR LEVEL 1500 SF

Grand total 6074 SF

LEGENDS

ARCHITECT AR.ARUN K R

1 : 60 SECOND FLOOR LEVEL

Brick & Bolt

Hive Space, Ground Floor, Ramalayam rd, Laxmi Cyber city,Kondapur, Hyderabad, Telangana 500084 Project

PROPOSED RESIDENCE FOR MR.JAYANTH

CRN	Drg. No.	Date	
129926	A103	27/10/2022	
Drawing Title	Scale		
SECOND/THIRD FLOOR PLAN		1:60	



	window statement					
Type Mark	Width	Height	Sill Height	Head Height	Area	Count
FW	0' - 10"	4' - 0"	3' - 0"	7' - 0"	3 SF	1
KW	3' - 0"	3' - 0"	4' - 0"	7' - 0"	36 SF	4
V1	2' - 0"	2' - 0"	5' - 0"	7' - 0"	40 SF	10
W1	5' - 0"	4' - 0"	3' - 0"	7' - 0"	160 SF	8
W2	3' - 0"	4' - 0"	3' - 0"	7' - 0"	120 SF	10
W3	6' - 0"	4' - 0"	3' - 0"	7' - 0"	72 SF	3
W4	6' - 0"	6' - 8"	0' - 4"	7' - 0"	280 SF	7
W5	5' - 0"	4' - 0"	-1' - 8"	2' - 4"	80 SF	4

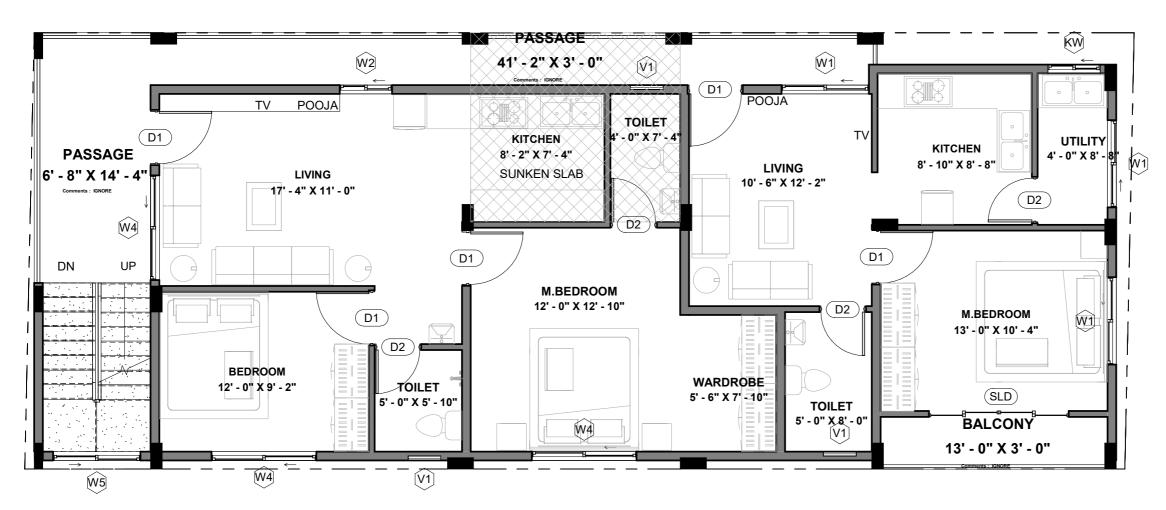
Door Schedule					
Mark	Width	Height	Count		
D1	3' - 0"	7' - 0"	19		
D2	2' - 6"	7' - 0"	12		
DW		7' - 0"	1		

3' - 0" 7' - 0"

12' - 0" 7' - 0"

8' - 0" 7' - 0"

SFD



NOTES:

- Opening schedule may change according to the structural design.
- The layout of columns and beams may change according to the structural design.
- Number of steps may change according to the plinth and parking height desired.
- Thickness of walls is only proposed. It may have to change based on the structural design to avoid column/beam projections.
- The Contractor and the Consultant shall bear no responsibility whatsoever where any drawings provided by it/them in relation to the project / Said Works, does not comply with any applicable laws including the bye-laws of the building/society where such project is situated. Further, it is clarified that it shall be the responsibility of the Owner to ensure any and all compliance of the drawings provided by the Contractor/Consultant.

REV.

CONCEPT - R0

AREA STATEMENT

	PASSAGE AREA	THIRD FLOOR LEVEL	220 SF
	BUILT UP AREA	THIRD FLOOR LEVEL	1241 SF
	BALCONY 2	THIRD FLOOR LEVEL	39 SF
	THIRD FLOO	OR LEVEL	1500 SF

Grand total

6074 SF

LEGENDS

ARCHITECT AR.ARUN K R

Brick & Bolt

1 THIRD FLOOR LEVEL

Hive Space, Ground Floor, Ramalayam rd, Laxmi Cyber city, Kondapur, Hyderabad, Telangana 500084

1:60

Project

PROPOSED RESIDENCE FOR **MR.JAYANTH**

CRN	Drg. No.	Date	
129926	A104	27/10/2022	
Drawing Title	Scale		
SECOND/THIRD FLOOR	1:60		




window statement						
Type Mark	Width	Height	Sill Height	Head Height	Area	Count
man Wall Hogh Hogh Hogh Alexander						

FW	0' - 10"	4' - 0"	3' - 0"	7' - 0"	3 SF	1
KW	3' - 0"	3' - 0"	4' - 0"	7' - 0"	36 SF	4
V1	2' - 0"	2' - 0"	5' - 0"	7' - 0"	40 SF	10
W1	5' - 0"	4' - 0"	3' - 0"	7' - 0"	160 SF	8
W2	3' - 0"	4' - 0"	3' - 0"	7' - 0"	120 SF	10
W3	6' - 0"	4' - 0"	3' - 0"	7' - 0"	72 SF	3
W4	6' - 0"	6' - 8"	0' - 4"	7' - 0"	280 SF	7
W5	5' - 0"	4' - 0"	-1' - 8"	2' - 4"	80 SF	4

Door Schedule

Mark Width Height Count

D1	3' - 0"	7' - 0"	19
D2	2' - 6"	7' - 0"	12
DW		7' - 0"	1
PD	3' - 0"	7' - 0"	1
SFD	12' - 0"	7' - 0"	1
SLD	8' - 0"	7' - 0"	2



NOTES:

- Opening schedule may change according to the structural design.
- The layout of columns and beams may change according to the structural design.
- Number of steps may change according to the plinth and parking height desired.
- Thickness of walls is only proposed. It may have to change based on the structural design to avoid column/beam projections.
- The Contractor and the Consultant shall bear no responsibility whatsoever where any drawings provided by li/them in relation to the project / Said Works, does not comply with any applicable laws including the bye-laws of the building/society where such project is situated. Further, it is clarified that it shall be the responsibility of the Owner to ensure any and all compliance of the drawings provided by the Contractor/Consultant.

REV.

CONCEPT - RO

AREA STATEMENT

BUILT UP	TERRACE	98 SF
AREA	FLOOR LEVEL	
TERRACE FLOOR LEVEL		98 SF

Grand total

6074 SF

LEGENDS

ARCHITECT AR.ARUN K R

Brick & Bolt

1 : 60 TERRACE FLOOR LEVEL

Hive Space, Ground Floor, Ramalayam rd, Laxmi Cyber city,Kondapur, Hyderabad, Telangana 500084 Project

PROPOSED RESIDENCE FOR MR.JAYANTH

CRN 129926	Drg. No. A105	Date 27/10/2022	
Drawing Title		Scale	
TERRACE FLOOR PLAN		1:60	

